



# Perspective Modernized Planning of Smart Grid Based on Distributed Power Generations and Energy Storage Systems Using Soft Computing Methods

Arul Rajagopalan <sup>1</sup>, Dhivya Swaminathan <sup>1,\*</sup>, Meshal Alharbi <sup>2</sup>, Sudhakar Sengan <sup>3,\*</sup>, Oscar Danilo Montoya <sup>4,5</sup>, Walid El-Shafai <sup>6,7</sup>, Mostafa M. Fouda <sup>8,\*</sup> and Moustafa H. Aly <sup>9</sup>,

- <sup>1</sup> School of Electrical Engineering, Vellore Institute of Technology, Chennai 600127, Tamil Nadu, India
- <sup>2</sup> Department of Computer Science, College of Computer Engineering and Sciences, Prince Sattam Bin Abdulaziz University, Al-Kharj 11942, Saudi Arabia
- <sup>3</sup> Department of Computer Science and Engineering, PSN College of Engineering and Technology, Tirunelveli 627152, Tamil Nadu, India
- <sup>4</sup> Grupo de Compatibilidad e Interferencia Electromagnética (GCEM), Facultad de Ingeniería, Universidad Distrital Francisco José de Caldas, Bogotá 110231, Colombia
- Laboratorio Inteligente de Energía, Universidad Tecnológica de Bolívar, Cartagena 131001, Colombia
- <sup>6</sup> Security Engineering Lab, Computer Science Department, Prince Sultan University, Riyadh 11586, Saudi Arabia
- <sup>7</sup> Department of Electronics and Electrical Communications Engineering, Faculty of Electronic Engineering, Menoufia University, Menouf 32952, Egypt
- <sup>8</sup> Department of Electrical and Computer Engineering, College of Science and Engineering, Idaho State University, Pocatello, ID 83209, USA
- Electronics and Communications Engineering Department, College of Engineering and Technology, Arab Academy for Science, Technology and Maritime Transport, Alexandria P.O. Box 1029, Egypt
- Correspondence: dhivya.s2019@vitstudent.ac.in (D.S.); sudhasengan@gmail.com (S.S.); mfouda@ieee.org (M.M.F.)

Abstract: The modest objective is to check the integrated effect of energy storage systems (ESSs) and distributed generations (DGs) and compare the optimization of the size and location of ESS and DG to explore its challenges for smart grids (SGs) modernization. The research enlisted different algorithms for cost-effectiveness, security, voltage control, and less power losses. From this perspective, optimization of the distribution network's energy storage and capacity are being performed using a variety of methods, including the particle swarm, ant-lion optimization, genetic, and flower pollination algorithms. The experimental outcomes demonstrate the effectiveness of these techniques in lowering distribution network operating costs and controlling system load fluctuations. The efficiency and dependability of the distribution network (DN) are both maximized by these strategies.

**Keywords:** distributed generation; energy storage system; evolution; renewable energy sources; modernization; smart grids; soft computing

# 1. Introduction

Contemporary deregulation in the power industry was established primarily due to the need for long-term modernization of the energy sector. Today's power system (PS) relies on transmission and distribution networks, among other things, to keep the supply and demand for electricity in equilibrium, despite variations in energy-producing resources and consumer consumption [1]. Due to the balancing efforts, these networks experience predictable periods of low and high demand, resulting in either a shortage or surplus of electrical energy generation. The term "power quality" refers to how much the magnitude (and angle) of the voltage of the electrical energy delivered to consumers strays from the rated tolerance limits set by their distribution system operators (DSOs) or transmission system operators (TSOs). This is an indicator of the demand–supply imbalance.



Citation: Rajagopalan, A.; Swaminathan, D.; Alharbi, M.; Sengan, S.; Montoya, O.D.; El-Shafai, W.; Fouda, M.M.; Aly, M.H. Modernized Planning of Smart Grid Based on Distributed Power Generations and Energy Storage Systems Using Soft Computing Methods. *Energies* 2022, *15*, 8889. https://doi.org/10.3390/en15238889

Academic Editor: Ahmed Abu-Siada

Received: 28 October 2022 Accepted: 22 November 2022 Published: 24 November 2022

**Publisher's Note:** MDPI stays neutral with regard to jurisdictional claims in published maps and institutional affiliations.



**Copyright:** © 2022 by the authors. Licensee MDPI, Basel, Switzerland. This article is an open access article distributed under the terms and conditions of the Creative Commons Attribution (CC BY) license (https:// creativecommons.org/licenses/by/ 4.0/). ESSs have been used to manage power quality in these networks for some time periods [2]. The increasing energy density innovation in ESS is intriguing because it promises more analytical leeway [3] in their placement within the PS's supply network, where their operational benefits may be maximized. To improve the efficiency of a DN, ESS deployment is crucial. The goal of this research is to provide a high-level summary of the optimal location and size that will maximize the performance of the network [4]. The complete scope of battery energy storage system (BESS) is its capability to increase voltage support in a grid with high rates of DG [5]. As an added bonus, the proposed method can also improve the voltage profile and correct power factors for an eco-friendlier DN [6]. Because of the widespread adoption of decentralized renewable energy sources (RES), many studies have demonstrated BESS's effectiveness in optimal dispatching [7].

Research on the effects of BESS integration on the dynamic frequency response to voltage fluctuations in load conditions has shown that a more integrated PS, in which power is dispatched or imported based on the unique load requirements of these systems, significantly improves this response [8]. To best compensate for voltage phase and magnitude, BESS is the best suitable option [9]. Terminal voltage drops were also found to be smaller as DG penetration increased, suggesting that the system was more stable in the former situation [10]. This finding held true across all three load/generation circumstances, with or without energy storage devices present. The storage devices could improve the system's stability and support the DGs during times of high demand [11]. Electrical conversion devices link these ESS to the power grid. The transient and steady-state stability of the overall system are both impacted by the addition of a DG/energy storage device to the grid [12].

Moreover, the current grids are confronted with challenges including security and privacy worries, dependability issues, a plethora of RES, and an ever-increasing need for electricity. The most efficient solution to these problems is building the SG. In SGs, a wide variety of sensors, IoT devices, and terminals are used to monitor and control things such as current leaks, temperatures, vibrations, humidity levels, video, and more. SG based on the Internet of Things help to sustain them. This idea of the Internet of Things (IoT) [13] has only recently become a reality, with the introduction of fifth-generation mobile connectivity (5G), which makes it possible to link together everything from hardware and software to people and even entire cities via the Internet. Numerous smart applications have been proposed, all with the potential to improve people's lives [14]. Using communications technology and advanced metering infrastructure (AMI), SG monitors the power grid, adjusts as necessary, and responds to fluctuations in demand [15]. Six essential characteristics are shared by all IoT-based SGs. They are: objects, communication protocols, data analytics based on fog, edge, and cloud computing technologies, smart sensors, low cost, and information privacy and security [16].

A comparative survey has been conducted to highlight the hard and soft computing algorithms' good features and address the drawbacks, concluding all possible future scopes. Therefore, this article reviews different DN modernized planning conditions for DG and ESS optimal installation and the soft computing techniques which are handled on it. This article is sorted out as follows. Section 2 describes the planning aspects of DG whereas Section 3 analyzes ESS planning. Section 4 explores the modernized perspective on SG and showcases the comparative results of the conducted investigations. Section 5 concludes the results of the conducted survey and Section 6 visualizes the future scope.

### 2. Planning Evolution on Distributed Generation

In order to fulfil their own needs, several consumers of electricity have erected smallscale, standalone DG units over the previous five years. Interest in its applications has increased, thereby it has advanced and become more realistic as a local power source, where the generating zone is located close to the load or consumer as depicted in Figure 1. DG, which can be as small as a few watts (W) or as large as ten megawatts (MW), has several advantages over conventional power generation methods. As people become more aware of the advantages of adopting RES, the number of installations and operations of DG has increased. With constraints on building new bulk power plants and transmission/distribution lines, the conditions are ripe for using this decentralized generation coupled with regional DNs.

DG refers to the practice of generating electricity on a small scale, at or near the point of consumption. Power electronic equipment, such as a power electronic converter, is typically used to connect it to the mains supply. Photovoltaic (PV) cells, wind turbines, fuel cells, and micro turbines are only some of the RES currently powering distributed generating systems. These green technologies make better use of RES, which are widespread in the natural world, produce no pollution, and can be used indefinitely [17].

Because of rising demands for the dependability of PS, the DG entity has become increasingly popular. Concerns about the environment, business regulations, and energy policy are all major contributors to this expansion. This widespread interest and adoption of distributed generating units is due in large part to these considerations. In regard to the operation and integration of DG into PS networks, power operators, designers, policymakers, engineers, and customers have been worried about power quality, reliability, stability, and protections [18].



Figure 1. Scenario of domestic utility in PS.

There are two main types of advantages to dispersed generation: economic and operational. DG is cost-effective, since it helps keep the lights on during peak demand times when power consumption is highest. The adaptability of both its capacity and the location of its installations further lessens the risk involved in making such an investment. When situated close to the customer load, DG reduces operational costs by preventing the need for an upgraded or new transmission and DN. DG guarantees supply dependability and stability and minimizes power losses from an operational perspective. This technology is essential in reducing greenhouse-gas (GHG) emissions because it relies on renewable energy as its major fuel source and produces almost no gases during operation compared to fossil fuel power generation. By switching to RES, communities can lessen their reliance on fossil fuel imports and stabilize energy costs amid global price spikes [19].

# 3. Planning Evolution on Energy Storage System

ESS is essential for bridging the time and geographical gaps between production and consumption when using intermittent RES such as solar and wind. Whether on the utility grid or in smaller, distributed networks, fluctuating generation sources generally necessitate conversion and conditioning utilizing power electronics to provide a normal alternating current (AC) demand [20]. Because of the unpredictability and fluctuation of RES, electricity storage is a crucial component of flexible smart electric networks. Bulk storage, which may release multiple megawatts over several minutes to hours, and distributed storage, which can release tens of kilowatts to several megawatts in milliseconds to minutes, are the two primary types of electricity storage. Distributed storage makes use of a wide variety of technologies, including but not limited to lead acid batteries, lithium-ion batteries, some types of flow batteries, thermal storage, flywheels, super capacitors, and hydrogen storage. BESS are taken into consideration here. Several aspects of charger used for electric vehicles (EVs) has been displayed in Figure 2.

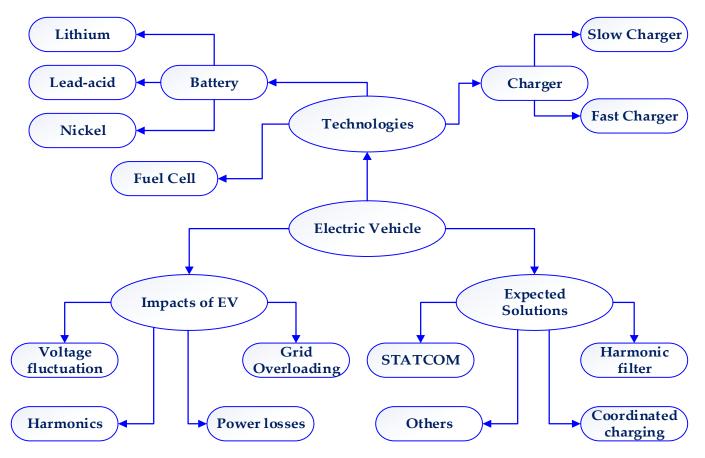


Figure 2. Different aspects of electric vehicles (EVs).

The widespread implementation of distributed storage is still in its early stages. The technologies exist, and some of them are reliable; nevertheless, their current prices prevent their extensive commercial deployment in bigger electricity networks. However, prices are dropping, renewable energy providers are incorporating storage solutions at the residential and commercial levels, and distributed storage has the potential to play a major role in the electric grid of the future. Currently, pilot programs and scientific investigations are primarily focused on lithium-ion batteries. The main obstacles to widespread deployment are the high price and short lifespan; however, both are gradually improving. Off-grid PS and grid backup systems rely heavily on lead acid batteries, since they are the most reliable, cost-effective, and have been on the market the longest. Microgrids, small and medium-sized electrical networks, rely heavily on battery-based storage solutions for

energy management [21]. A limited current charge mode allows for continuous power, constant load, or constant current to charge and discharge a BESS. Constant power is chosen as the charging and discharging method for the battery in the design of the EMS suggested in this research work.

## 4. Modernized Planning Evolution on Smart Grid

With the introduction of the SG idea, a large quantity of sensors, power electronics, DG, and communications equipment will be added to the network. Therefore, as the system becomes more sophisticated and complicated, it is vital to integrate information and data operations across the system. Intelligent communication and state-of-the-art control systems are necessary for the successful implementation of the SG, a revolutionary new model for electricity DNs.

Smart grid features and infrastructure [21]:

- self-healing.
- uses the user's input and gives them agency.
- tolerant of security breaches.
- provides a means to improve power quality.
- allows for a range of acceptable power sources.
- unconditionally backs the energy industry.
- allows for more efficient use of resources and lower costs associated with keeping the system running.

The smart grid concept makes use of the following technologies:

- Technologically superior techniques of command designed to supply, monitor, and evaluate information from all critical network nodes. For instance, it can respond appropriately to perturbation and provide options for human operators to choose from. Substation automation (IEC 61850), energy pricing management, and demand response management are just some of the applications that could benefit from the use of advanced control approaches.
- Real-time energy consumption, peak season pricing, and power quality are only some
  of the signals that may be transmitted between users, operators, and generators via
  digital sensors, metered, and measured utilizing two-way communications.
- PS that are robust, fully controllable, adaptable, and reliable can be generated by modern grid utilities, which also improve performance. Current electrical grids will be transformed into SG through the implementation of these technologies [22].

The long-term economic and sufficient design of PS relies heavily on generation expansion planning (GEP), which focuses on making the calls to build new power plants to reliably supply the expected load over a specific planning horizon. The distinction between static and dynamic GEP models facilitates comprehension. A single-period GEP problem, such as a static GEP model, has a lower computing complexity than a multiperiod planning problem, such as dynamic GEP [23].

Dynamic GEP is used to determine the size, type, and timing of the required number of additional generating units to be added to the PS. It is possible to establish the optimal GEP configuration in a vertically integrated PS with a centralized planner by minimizing discounted total costs. Investment, operational, and maintenance expenses all fall under this category. On the other hand, maximization of profit serves as the driving force in a market-based energy system. In a centralized planning approach, the optimal expansion plan can be obtained with the help of the results from the centralized least-cost GEP problem, which can also be used to direct market participants and regulators in the selection of plant types for construction and facilitate more effective participation in the capacity market [24]. Reliability, capacity mix, and proper load supply are just some of the PS and generation unit physical constraints that typically limit the amount of money and time that can be devoted to this challenge. bility, they are referring to adequacy, one of the two subcategories of dependability that make up reliability. An entirely trustworthy PS is economically difficult to build. Various solutions have been offered to address the GEP issue. Heuristic approaches, such as ant colony optimization (ACO) [25], and analytical ones, such as the hierarchy approach [26], the decision tree [27], and mixed integer programming [28], have been offered as solutions for GEP models.

To further refine, there exists a subtype of GEP known as reliability-constrained GEP. Both approaches that simply specify the loss of load probability (LOLP) limit without providing the game theory formulation [29] and those that provide a clear formulation for LOLP computation [30] are considered among the others. To address the extremely nonlinear nature of the GEP issue, a new and better evolutionary programming (EP) method has been developed [30]. More refined version of genetic algorithm (GA) [31] is proposed, and its results are compared to those obtained using other methods, such as dynamic programming and GA. Thus, SG could be served with several purposes as shown in Figure 3.



Figure 3. Meritorious perspective analysis on SG.

A centralized power generation system has several units for generating ample electricity integrated into an interconnected network to operate successfully. These networks can ensure the transmission and distribution of the generated power to other consumers, including private, commercial, and industrial consumers. However, these generators are linked in a decentralized system called DG topology that directly connects to the DN. In a few decades, the development of a decentralized system was modernized because fossil fuel production faced difficulties, for various reasons such as high capital costs, high grade of installation costs and transport losses, depletion rate of conventional sources and growing SG environmental challenges. Thus, the DN with a high penetration rate of RES generators has become more popular. They are interpreted differently depending on the country and the utility company. Some identify DG as "permitted for bus connection" due to its negligible impact on the electrical system, others locally as "network connected at a distribution voltage level", while others explicitly state technical criteria such as "from a few kW to 50 MW". Furthermore, US utilities have proposed a new criterion covering DG technologies and types through its applications. Literature studies have been listed based on objective nature as shown in Table 1.

 Table 1. Overall analysis of the survey.

Article	<b>Proposed Work</b>	Algorithm	Objectives	ОВЈ Туре
[32]	Optimal Configuration Planning for ESS	Graph theory	Investment and operating costs reduction	Single Objective (SO)
[33]	Optimal Allocation of DS	Particle swarm optimizer	Unit Commitment Problem	SO
[34]	Optimal Location and Placing the Optimal PV	Crow Search Optimizer	Minimizing the PL and Voltage Deviations	SO
[35]	Day-Ahead (DA) Scheduling and RT Balancing	GA	Annualized Investment Cost is Minimized	SO
[36]	Economical and Reliable Load Utility	ALO	Reduced Losses and Better Voltage Quality	SO
[37]	Optimal Sizing of ESS	Iterative algorithm	Minimize the Total Installed Storage Capacity	SO
[38]	Optimal Placement and Sizing of Multiple APFs	Gray Wolf optimizer	Minimum Size of Active Power Filter (APF)	SO
[39]	To Improve the Reliability of RDN	Genetic–Dragonfly Algorithm	Reduced Losses and better Voltage Quality	SO
[40]	Optimal Location, Selecting and Operation Approach	GA	Minimization of Energy Loss in the DN	SO

# 4.1. Economical Planning of Distributed Energy Resources

Furthermore, the DG can be integrated with microgrids and SG. Including DG in microgrids must fulfil key requirements, as they should synchronize with other DG sources in terms of voltage, phase angle, and frequency. Any disparities in any of these parameters lead the system to instability, which might cause power and revenue loss. Moreover, in island mode, the microgrid provides power to its connected area even if the main power supply is cut off from power generation sources due to faults or unwanted situations. However, the power from the microgrid is limited and might not support the full peak load of consumers. In such cases, DG's optimal location and size are most important to supply uninterrupted power to the end consumers. However, the island mode allows the power to flow in both directions. If the utility operator is doing maintenance work on the distribution lines, the protective relays on both sides of the line must be operated. This makes the operation of the network more complex.

Similarly, in SG, the power that is generated through multiple resources is routed so that uninterrupted power is provided to the utility. In that case, determining the optimal location of DG plays a significant role in reliable and stable operation on SG. The location determination becomes more complex due to mesh and interconnected networks, and if different parameters are not included, then it leads the system to instability. Electrical energy could be stored in various energy structures, such as mechanical, electrochemical, substance, electromagnetic, and heat. Several properties of the ESS need to be considered for different applications, considering the capital cost, power and energy efficiency, power

and energy density, tilt speed, effectiveness and response time, self-release misfortunes, and the process lifetime based on inverters phenomena, as shown in Figure 4. This segment briefly describes the standards, and potential capabilities of some ESSs customarily used to support combined wind control [41]. Similar to the most famous RES, it has made rapid progress and developments. Furthermore, artificial intelligence (AI)-based ESS are being examined regarding RES.

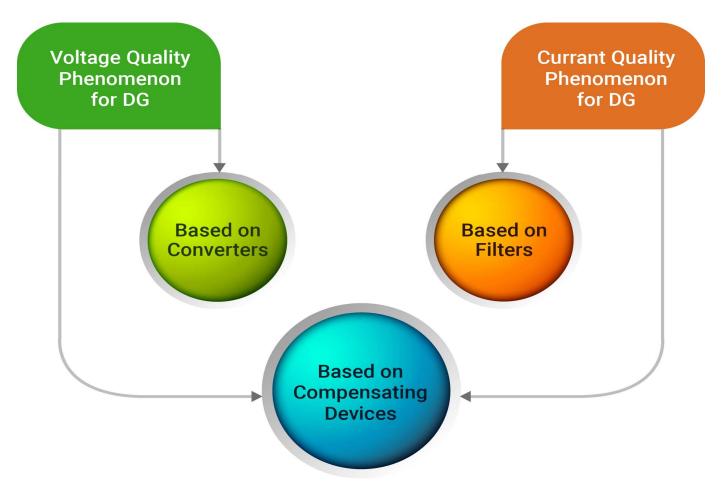


Figure 4. Quality perspective analysis in SG based on power electronic devices.

The PV system can run on the grid, independently, or in a hybrid configuration. In "on-grid mode" operation, the PV system directly supplies the power to the network and then, it is distributed. While in "off-grid" operation, the PV system solely supplies power to the house where it is installed, and the power demand from the PS is not included; however, in hybrid operation on a PS, the PV supplies power to homes and the power distributor in off-peak periods. The power obtained from the PV system is in the direct current (DC) form. Hence, the inverter topologies are highly required to effectively convert DC to AC so that the end operator can use it. Some of the techniques include centralized, string and multi-string type inverters.

On the other hand, wind power is another sort of energy-productive fuel. Being a wellspring of the biological system, it acquired huge incentives from only 3.5 GW in 1994 to about 320 GW worldwide hardening, close to the furthest limit of 2013. Typically, there would be sustainable power from the shoreside and marine force for a very long time at an average yearly pace of 6% in 2011 and 2035. As per the International Energy Agency (IEA) report, wind energy levels could be accomplished from the current 2.6% to 18% by 2050. The law-production bodies could diminish the expense of wind energy from a non-literal perspective. It is likewise expected that 70% of worldwide air quality control

cut-off points will be given by China, the European Union, and the United States by 2035. It is reclaimed by 27% hydro and 23% sun-oriented sources upheld by PV. With a massive expansion in the limit, the expenses related to creating wind turbines. Hence, energy expenses could be decreased to 15% [42]. The yearly expense of 1 kWhr unit has been decreased to 20% of concealed expenses, as demonstrated in specific appraisals. In around thirty years, wind power has been utilized to drive ships, bore wells to cultivate lands, and pound grains using windmills. This leads to a high-dimensional mixed integer linear programming (MILP) model known as the consolidated-unit-commitment and capacity expansion (C-UC-CE) model.

# 4.2. Mathematical Modelling for Embodiment of Renewable Sources and Storage Devices

The C-UC-CE model's objective in the entire venture is to ensure operational costs are sorted out of the horizon [43]. The model of a bus bar framework, excluding transmission limitations, extends into future decisions such as the number of units to make each year, the number of units to submit in a time interval, and the whole unit. These decisions are re-endorsed by a central facilitator [44]. The initial investment cost is based on inflation rate of model. Utilities could apply this technique for benchmark analysis and power regulators. It could empower to depict elective strategies and authentic designs to accomplish future targets. For instance, a system with warm and sustainable power generators is improved for reliable operational costs in each time frame with dynamic conditions.

The investment cost in year x (*Clnv<sub>x</sub>*) is composed as expressed in Equation (1),

$$Clnv_{x} = \sum_{g=1}^{NG} \sum_{l=1}^{x} C_{l,g}^{inv} IG_{l,g}$$
(1)

where *NG* is the quantity of the generator,  $IG_{l,g}$  is an extra unit installed in year y of generator type and  $C_{l,g}^{inv}$  is the speculation cost annuity of generator type *g* in year *x* [USD/MW].

At that point, the operational expense for every year is communicated in Equation (2),

$$CO_x = \sum_{t=1}^{T} \left( \sum_{g=1}^{NG} C_x^{var} P_{x,t,g} + \sum_{g=1}^{NG} C_g^s S_{x,t,g} + C_{UD} . LS_{x,t} \right)$$
(2)

where *NG* is the quantity of the generator,  $CO_x$  is the operational expense,

 $C_{UD}$  is the unit span cost [USD/MWh],

 $C_x^{var}$  the variable expense of generator type g in year x,

 $P_{x,t,g}$  addresses power provided by generator type g at hour t in year x [MW],

 $C_g^s$  indicates the start-up cost of generator type g [USD] and  $LS_{x,t}$  is the load shedding at hour 't' in year 'x' [MW] [45].

To ensure the framework's unwavering quality, the construction of all DG entities must be incorporated into the total number of frameworks throughout the planning hour and throughout the critical program. Following these lines, interest rates should be planned to count these DG plants' total output without considering the producers of special regimes [46]. The scientific definition of this imperative is shown in Equation (3),

$$D(X) = \sum_{i \in Npump} P(X, i) - \sum_{pump \in pump} P(X, pump) + Psrp(X), For : X = (t, tri, h)$$
(3)

Here, D(X) is symbolized to project interest in the specified number of hours (h) to prepare for (*t*) years/time and trimester *tri* (MWhr).

*Psrp*(*X*) is the output yield of all unique system makers (aside from enormous hydropower plants and wind power plants) fusing co-age in an hour (h) of arranging year 't' and trimester *tri* (MW h), '*srp*' is used to indicate a unique regime producer. *Npump* is the course of action of all power plants except for siphoning plants, and *pump* is the arrangement of all pumping power plants.

In this research, the maintenance outages have not been included in the planning model during time span of planning. However, scheduled outages have been considered to

perform reconfiguration. ESS has been breaking the limitation imposed on them and plays a significant role in power flow balancing and voltage stability. While deploying storage devices, five crucial factors must be considered: power and energy capacity; charging and discharging efficiency ( $\eta$ ); self-discharge rate; state-of-charge; and state-of-discharge (SOC). The ESS constraints and parameters are modelled as follows.

The process of charging is given in Equation (4)

$$Str(t) = (1 - \delta \Delta t)Str(t - 1) + Pc\Delta t\eta/Cr$$
(4)

The process of discharging is given in Equation (5)

$$Str(t) = (1 - \delta \Delta t)Str(t - 1) + Pd\Delta t/Cr\eta$$
(5)

where Str(t),  $\delta$ , is the charge state rate of storage devices and its corresponding discharge rate, respectively. *Pc*, *Pd* is the charging and discharging power of storage devices while  $\eta$  is its corresponding efficiency.

$$Pt(t) = Pc(t) - Pd(t)$$
(6)

Power transferred between the grid and storage devices is denoted by Pt(t) in Equation (6).

#### 4.3. Notable Inferences from Planning Perspective of SG

Consequently, an outspread and natural design is produced to recover all-electric vehicle (EV) loads. With due consideration, the capacity index is acquainted with deciding the assurance standard methods for a horrid power stream of uneven development [47]. A magnificent technique has been coined for ESS with well-defined load forecasting despite direct load control. The binding process of shifting the peak load to non-peak hours could provide an optimal energy schedule for consumer stages. The results are observed to be fine-tuned. As mentioned in the introduction, ESS has many applications that could be present in DN. However, ESS planning has primarily been considered the most critical ESS application in DN. Mediation or load balancing is the first and most common application in almost all operations [48]. Mediation refers to the maintenance of ESS, where electricity is less expensive during low demand. It aims to balance the load during high demand when electricity rates increase. This could lead to a sudden drop in the maximum load. As a result, the cost is reduced, thereby delivering the load throughout the lifetime of service. The practice of relieving load being performed in SG, which is also known as vacuum filling in presence and absence of ESS, is given in Table 2.

The energy required to charge the ESS during low load periods [22] comes from upstream networks (high/medium voltage stations) of conventional DN and other active DN sources. It consists of small pumping resources dispatched into fuel [49] and renewable sources for uncontrolled DG [50]. Similarly, the power exchange between the SG network and ESS is shown in Figure 5.

The survey showed different algorithms and different DN. In addition, it analyzed the ESS capacity and DG in SG networks, optimal location, size, and limitations. By analyzing the collected data from this survey, some methods showed low power loss and voltage stability, while others were not efficiently keen on the investment cost. Many optimal locations and sizing are used for ESS capacity in DN. However, some improvements are still needed for ESS capacity and DG in DN.

	Total Generated Power (MWhr)			
Hour	Without ESS	With ESS		
1	2000	1800		
2	2000	1800		
3	2000	1920		
4	1800	2200		
5	1800	2100		
6	1650	2000		
7	2400	2350		
8	2450	2500		
9	2400	2550		
10	2750	2550		
11	2750	2550		
12	2750	2550		
13	2550	2350		
14	2550	2000		
15	2550	2350		
16	2950	2750		
17	2950	2735		
18	3000	2700		
19	3000	2250		
20	2950	2000		
21	2550	1950		
22	2000	1800		
23	2000	1800		
24	2000	1800		

Table 2. Characteristics of load levelling being done in SG.

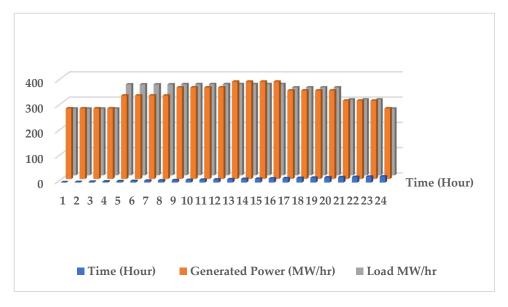


Figure 5. Modernized energy exchange over a single day.

Based on the aforementioned mathematical characteristics, different methods have been proposed in DG planning models with different purposes and functions regarding the physical model's efficiency, complexity, and reliability. This section systematically summarizes categories of computations, including numerical methods and metaheuristic optimization algorithms through various pieces of research. The status "charging" and "discharging" of ESS could be known from Figure 6 over a single day.

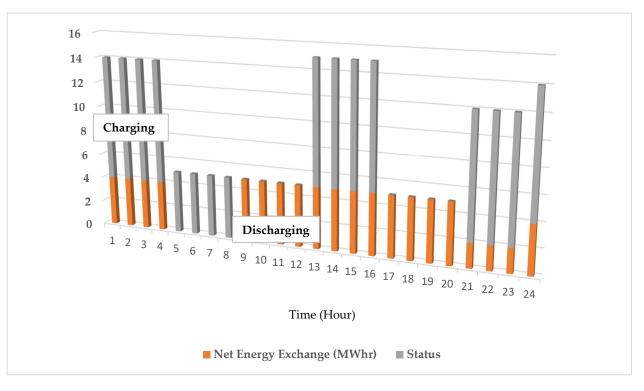


Figure 6. ESS commitment towards modernized energy exchange over a single day.

# 4.4. Hard Computing Methods Embedded in SG Modernization

Estimation techniques could not require a reasonable model similar to their insightful partners, which is extremely helpful, since it is practically challenging to track down precise arrangements as the issue becomes random. Arrangements are contrasting in the nature of potential arrangements with the occasions, as demonstrated in Figure 7.

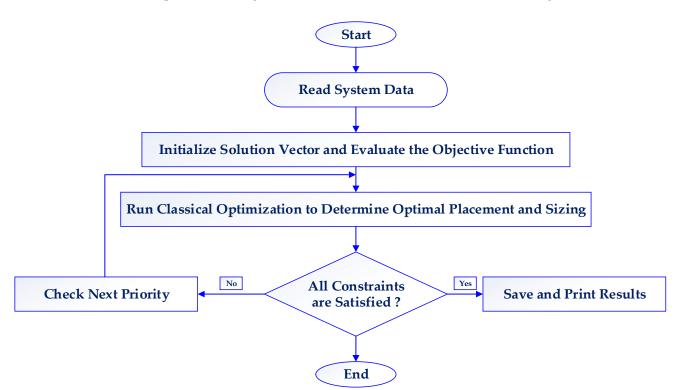


Figure 7. Flowchart of numerical methods for DN planning problems.

They are superior to others, since they are helpful for non-arched issues and could be handily settled by utilizing them. As it is charted, the process flow starts by reading system data and creating an initialized solution. It then evaluates the objective function and checks the constraints in a loop until it reaches a solution.

Shell solvers [51] have been utilized as GAMS, GUROBI, and CPLEX. They can tackle different numerical issues, including MILP and quadratic programming. With multi-objective programming (MOP), the intersection could be cross-linked by changing over MOP into an objective arranged action that can procure Pareto's focus in a back-handed space [52].

# 4.5. Soft Computing Methods Embedded in SG Modernization

The optimal shape and balance of DG and ESS have been investigated using different meta-heuristic techniques [53], both individually [54] and simultaneously [55]. Optimistic methods, which primarily work based on random and repetitive processes, are commonly known as meta-heuristic optimization techniques. The process flow of particle swarm optimization (PSO) starts with the initial populations of particles. The individual particle would indicate a possible solution to a problem presented. In the next step, the algorithm selects a particle and calculates that particle problem's target function. The limits of the current particle are verified. If conditions are not met, the current particle is not used, and the next is tested. This process gets repeated to measure the objective function of all particles. If the merging situation is satisfactory, the algorithm is terminated, and a final solution is found. Alternatively, the AI algorithm is repeated until a positive outcome is attained or the maximum number of iterations is reached. It includes the placement and sizing of DG and ESS, the objective, and the bus system and loading conditions.

The effects of efficient power energy examinations have been investigated in the ideal blending of reusable and non-sustainable combined heat and power (CHP) improvements [56]. It includes internal combustion engines and mini turbines. It works based on an enhanced PSO algorithm, where the financial benefit of the service organization as the CHP proprietor and administrator is boosted over the activity skyline. A binary clamorous shark smell algorithm for multiyear development of intensity in adequate power flow has been modelled and simulated [57]. The ideal extension system for primary networks, including the straightforward feeders' fortification, is organized by developing this model. The size of DG is addressed throughout a specific period. A multi-target way has been introduced to evaluate the area and compute DG units' measurements connected with various burden models [58]. The minor affectability factor regulates the ideal design of the DGs through intrusive weed optimization (IWO). A procedure for the ideal structure and count of the DG's ability to limit mishaps' influence in the allotment cross-section has been developed [59]. A metaheuristic upgrade measure known as the whale optimization algorithm (WOA) is familiar with the enhancements. Two new calculations are introduced to depict the ideal state of the capacitors in the extended networks in two different manners, i.e., the ideal area of the capacitor banks of both fixed and variable sizes for certifiable loss minimization and boosting up of framework speculation costs. An efficient quality of power (QoP) variable through hyper-spherical formulations has been investigated, and the peak demand period is well-focused [60].

Load stream issues of both radial distribution networks (RDNs) and mesh distribution networks (MDNs) have been solved through hybrid PSO algorithms comprising fuzzy sets [61]. Moreover, different voltage stability indices (VSI) have also been rendered. In light of the proposed load current, the DG is prepared to lead through the necessity, and the optimal DG device could be validated in a specific fashion with the aid of the embedding auxiliary models. The soundness of the computational frame is also regarded reasonably. A crossover methodology to deal with various DGs' ideal circumstances has been introduced [62].

Orderly techniques may not be appropriate for the ideal circumstances of various DGs all alone. Through this investigation, the hybridization of the logical methodology and the

heuristic quest for the ideal area of the various DGs all through the framework have been recommended to limit the degrees of misfortune. The combinatorial methodology with Nelder–Mead-PSO has been used to reinforce the voltage profile, limiting the energy losses for hybrid renewable DG units containing PV cells, wind turbines, and fuel cells. Given the estimation of VSI, the situation of DG is approved under different stacking conditions. The outcomes are displayed with the IEEE-12 bus, IEEE-69 bus, and practical TN-84 bus framework, which have higher adequacy in their calculation [63].

The feasible strategy for the concurrent cycle of optimal DG placement and reconfiguration of the DN has been realized by finding upgraded voltage soundness to investigate its zone worldwide at an excellent combination rate [64]. The smoothing-out counts for addressing the plans in examined and thought-incited issues, and a couple of centers are proposed to upgrade the control capacity [65].

The computational tests on three exploration networks are acquainted upon demand with a gander at the estimation cycle and survey the proposed improvement focuses. The outcomes show that each calculation has advantages and drawbacks in certain conditions. An adaptive neuro-fuzzy integrated Salp-swarm optimization technique has been aimed to avail the minimum principal amount through organizational operations in power flow by tracking load variations for DG systems and ESS [66].

A new multi-target dynamic model has been developed with counselling that relies on the stochastic zone [67]. The uncertain random network (URN) has been suggested to build the planning through an ideal elective area, dimensions, and working framework for the following lines: appropriation, substations, static var compensators (SVC), DGs, and load transformers. The circumstance-based methodology has been used to determine imperfections in the hierarchical cycle, such as the meaning and fragmentation of inexhaustible sources.

Since the effects of various alleged components on the structure cannot be overlooked, the system's representation is seen through volatile and incoherent diffusion stacks—the emission rate and calamity decrease when the ideal Pareto area is identified [68].

An advanced method has been introduced for smoothing out the re-modelling and setting up of intensity models by the DG to eliminate one-sided levels and different calamities and increase the voltage profile [69].

As four different objective plays, the objective is made fuzzy and put into the fuzzy multi-goal feature. For optimization problems, constraints are modelled as listed in Table 3.

	SG		DG		ESS	
Article	Power Balance Equations	Voltage Limits	Branch Current Indices	Location Indices	Capacity Ranges	Charge Rate Limit
[69]	Yes	Yes	-	-	-	-
[70]	Yes	Yes	Yes	-	-	-
[71]	Yes	-	-	Yes	-	-
[72]	Yes	Yes	Yes	-	Yes	-
[73]	Yes	Yes	-	-	-	Yes

Table 3. Considerations of constraints for optimization modelling.

A technologically accessible method for private and public use of retail estimates identified with the establishment of DG has been demonstrated [70]. A heuristic way has been presented to manage moderation of maximum interest and, at the same time, to achieve a cheaper initial effort. The sensitivity loss analysis has been incorporated to optimize DG and ESS by rendering fair voltage ratings [71]. An elite mechanism has been adopted to simultaneously place both PV panels and BESS on the peak demand through time-domain strategic steps. The overall optimization is performed to land an acceptable solution, proving superiority [72]. Despite a significant drop in voltages [73], there is a nominal power loss reduction after including BESS units in the prevailing DN [74].

In addition, the complex problems of combining a standard function and a dynamic load model cannot be effectively solved using unique numerical approaches and methods. Therefore, to solve multi-objective problems (MOP), meta-heuristic algorithms and general-purpose methods are used by incorporating dynamic modelling and methodologies.

# 5. Conclusions

The planning criteria of smart grid modernization determined the optimum integration of ESS and DG. The criteria are determined from consumers perspective. A critical analysis and performance for different computing methodologies identify the efficient design of MOP algorithm for optimizing the entire operation. The optimal formulation is required for selecting multiple size and location of ESS and DG. The MOP algorithms are valid at initial state in condition of probabilistic and deterministic loading. The main advantage of ESS is the efficiency of minimum load variation referred as load flow. ESS also offers incredible flexibility and control over the entire network. It has major incredible roles in EV-related research perspectives.

# 6. Future Scope

Through this significant analysis of survey, directional features for forthcoming work are suggested as follows.

Modern strategies should be created to manage vulnerabilities in the DG utilizing presumptions with lower likelihood, such a distribution-safe techniques.

It is recommended to make point-by-point load modelling. For example: static burden, unique, and occasional burden models to amplify the advantages of DGs in various situations.

The coordination of DG and ESS arrangement, reconfiguration of the DN and the essential utilization of accessible assets ought to be intended to improve dependability, adaptability and flexibility. A marker to survey the appropriateness of DG for activities covering consistent state, posterior unforeseen states and extraordinary climate conditions has not yet been considered. Advances in electronic gadgets increment the capability of the assets accessible, which requires cautious efforts given the productive utilization of new innovations.

Multi-target planning by the DG, considering the vulnerabilities identified with sustainable power sources and the conduct of the operating personnel, is recommended. Vulnerabilities recognize the advancement of multi-target issues from improving singletarget issues, for which boundaries and requirements can cause conjecture mistakes. It is suggested to zoom research points on proficient optimization techniques and dynamic strategy later in the EV era.

Author Contributions: A.R.—Conceptualization, investigation; D.S.—data curation, formal analysis, methodology, writing—original draft; M.A.—supervision; O.D.M.—validation; S.S.—writing, reviewing and editing, visualization; W.E.-S.—review; M.M.F.—writing, reviewing and editing; M.H.A.—validation, software. All authors have read and agreed to the published version of the manuscript.

Funding: This research received no external funding.

Data Availability Statement: Not applicable.

Acknowledgments: The authors are very much grateful to Vellore Institute of Technology, Chennai, for providing all facilities for this research work.

Conflicts of Interest: The authors declare no conflict of interest.

# References

- 1. Ter-Gazarian, A.G. *Energy Storage for Power Systems*; Institution of Engineering and Technology: Stevenage, UK, 2020; ISBN 9781785618673.
- 2. Nieto, A.; Vita, V.; Ekonomou, L.; Mastorakis, N.E. Economic Analysis of Energy Storage System Integration with a Grid Connected Intermittent Power Plant, for Power Quality Purposes. *WSEAS Trans. Power Syst.* **2016**, *11*, 65–71.
- 3. Vita, V.; Christodoulou, C.; Zafeiropoulos, I.; Gonos, I.; Asprou, M.; Kyriakides, E. Evaluating the Flexibility Benefits of Smart Grid Innovations in Transmission Networks. *Appl. Sci.* **2021**, *11*, 10692. [CrossRef]
- 4. Mladenov, V.; Chobanov, V.; Seritan, G.C.; Porumb, R.F.; Enache, B.-A.; Vita, V.; Stănculescu, M.; Van, T.V.; Bargiotas, D. A Flexibility Market Platform for Electricity System Operators Using Blockchain Technology. *Energies* **2022**, *15*, 539. [CrossRef]
- 5. Gao, T.; Jiang, L.; Liu, K.; Xiong, D.; Lin, Z.; Bu, W.; Chen, Y. Field Exploration and Analysis of Power Grid Side Battery Energy Storage System. *IEEE Access* 2021, *9*, 63213–63218. [CrossRef]
- 6. Zhang, Y.; Srivastava, A. Voltage Control Strategy for Energy Storage System in Sustainable Distribution System Operation. *Energies* **2021**, *14*, 832. [CrossRef]
- Battula, A.R.; Vuddanti, S.; Salkuti, S.R. Review of Energy Management System Approaches in Microgrids. *Energies* 2021, 14, 5459. [CrossRef]
- 8. Escoto, M.; Montagud, M.; González, N.; Belinchón, A.; Trujillo, A.V.; Romero, J.; Díaz-Cabrera, J.C.; García, M.P.; López, A.Q. Optimal Scheduling for Energy Storage Systems in Distribution Networks. *Energies* **2020**, *13*, 3921. [CrossRef]
- Sikorski, T.; Jasiński, M.; Ropuszyńska-Surma, E.; Węglarz, M.; Kaczorowska, D.; Kostyla, P.; Leonowicz, Z.; Lis, R.; Rezmer, J.; Rojewski, W.; et al. A Case Study on Distributed Energy Resources and Energy-Storage Systems in a Virtual Power Plant Concept: Technical Aspects. *Energies* 2020, 13, 3086. [CrossRef]
- 10. Li, X.; Ma, R.; Gan, W.; Yan, S. Optimal Dispatch for Battery Energy Storage Station in Distribution Network Considering Voltage Distribution Improvement and Peak Load Shifting. *J. Mod. Power Syst. Clean Energy* **2022**, *10*, 131–139. [CrossRef]
- 11. Noh, S.G.; Choi, W.Y.; Kook, K.S. Operating-Condition-Based Voltage Control Algorithm of Distributed Energy Storage Systems in Variable Energy Resource Integrated Distribution System. *Electronics* **2020**, *9*, 211. [CrossRef]
- 12. Shankar, R.; Chatterjee, K.; Bhushan, R. Impact of Energy Storage System on Load Frequency Control for Diverse Sources of Interconnected Power System in Deregulated Power Environment. *Int. J. Electr. Power Energy Syst.* 2016, 79, 11–26. [CrossRef]
- 13. Minh, Q.N.; Nguyen, V.-H.; Quy, V.K.; Ngoc, L.A.; Chehri, A.; Jeon, G. Edge Computing for IoT-Enabled Smart Grid: The Future of Energy. *Energies* **2022**, *15*, 6140. [CrossRef]
- 14. Zhang, J.; Tao, D. Empowering Things with Intelligence: A Survey of the Progress, Challenges, and Opportunities in Artificial Intelligence of Things. *IEEE Internet Things J.* **2021**, *8*, 7789–7817. [CrossRef]
- 15. Liao, X.; Srinivasan, P.; Formby, D.; Beyah, R.A. Di-PriDA: Differentially Private Distributed Load Balancing Control for the Smart Grid. *IEEE Trans. Dependable Secur. Comput.* **2019**, *16*, 1026–1039. [CrossRef]
- 16. Wang, X.; Liu, Y.; Choo, K.-K.R. Fault-Tolerant Multisubset Aggregation Scheme for Smart Grid. *IEEE Trans. Ind. Inform.* 2021, 17, 4065–4072. [CrossRef]
- 17. El-Khattam, W.; Salama, M.M.A. Distributed Generation Technologies, Definitions and Benefits. *Electr. Power Syst. Res.* 2004, 71, 119–128. [CrossRef]
- Yoldaş, Y.; Önen, A.; Muyeen, S.M.; Vasilakos, A.V.; Alan, İ. Enhancing Smart Grid with Microgrids: Challenges and Opportunities. *Renew. Sustain. Energy Rev.* 2017, 72, 205–214. [CrossRef]
- 19. Potter, C.W.; Archambault, A.; Westrick, K. Building a Smarter Smart Grid through Better Renewable Energy Information. In Proceedings of the 2009 IEEE/PES Power Systems Conference and Exposition, Seattle, WA, USA, 15–18 March 2009; pp. 1–5.
- 20. Chakraborty, S.; Simões, M.G.; Kramer, W.E. (Eds.) *Power Electronics for Renewable and Distributed Energy Systems*; Springer: London, UK, 2013; ISBN 978-1-4471-5103-6.
- Roncero, J.R. Integration Is Key to Smart Grid Management. In Proceedings of the CIRED Seminar 2008: SmartGrids for Distribution, Frankfurt, Germany, 23–24 June 2008; p. 25.
- 22. Saboori, H.; Jadid, S. Optimal Scheduling of Mobile Utility-Scale Battery Energy Storage Systems in Electric Power Distribution Networks. J. Energy Storage 2020, 31, 101615. [CrossRef]
- 23. Rashidaee, S.A.; Amraee, T.; Fotuhi-Firuzabad, M. A Linear Model for Dynamic Generation Expansion Planning Considering Loss of Load Probability. *IEEE Trans. Power Syst.* 2018, 33, 6924–6934. [CrossRef]
- Gil, E.; Aravena, I.; Cardenas, R. Generation Capacity Expansion Planning under Hydro Uncertainty Using Stochastic Mixed Integer Programming and Scenario Reduction. In Proceedings of the 2015 IEEE Power & Energy Society General Meeting, Denver, CO, USA, 26–30 July 2015; p. 1.
- Chedid, R.; Sawwas, A. Optimal Placement and Sizing of Photovoltaics and Battery Storage in Distribution Networks. *Energy* Storage 2019, 1, e46. [CrossRef]
- Mahdavi, S.; Hemmati, R.; Jirdehi, M.A. Two-Level Planning for Coordination of Energy Storage Systems and Wind-Solar-Diesel Units in Active Distribution Networks. *Energy* 2018, 151, 954–965. [CrossRef]
- 27. Vita, V. Development of a Decision-Making Algorithm for the Optimum Size and Placement of Distributed Generation Units in Distribution Networks. *Energies* 2017, *10*, 1433. [CrossRef]
- 28. Pirouzi, S.; Latify, M.A.; Yousefi, G.R. Conjugate Active and Reactive Power Management in a Smart Distribution Network through Electric Vehicles: A Mixed Integer-Linear Programming Model. *Sustain. Energy Grids Netw.* 2020, 22, 100344. [CrossRef]

- 29. Chuang, A.S.; Wu, F.; Varaiya, P. A Game-Theoretic Model for Generation Expansion Planning: Problem Formulation and Numerical Comparisons. *IEEE Trans. Power Syst.* 2001, *16*, 885–891. [CrossRef]
- Park, Y.-M.; Won, J.-R.; Park, J.-B.; Kim, D.-G. Generation Expansion Planning Based on an Advanced Evolutionary Programming. IEEE Trans. Power Syst. 1999, 14, 299–305. [CrossRef]
- Park, J.-B.; Park, Y.-M.; Won, J.-R.; Lee, K.Y. An Improved Genetic Algorithm for Generation Expansion Planning. *IEEE Trans.* Power Syst. 2000, 15, 916–922. [CrossRef]
- Wang, Y.; Zhang, N.; Zhuo, Z.; Kang, C.; Kirschen, D. Mixed-Integer Linear Programming-Based Optimal Configuration Planning for Energy Hub: Starting from Scratch. *Appl. Energy* 2018, 210, 1141–1150. [CrossRef]
- Nejad, H.C.; Tavakoli, S.; Ghadimi, N.; Korjani, S.; Nojavan, S.; Pashaei-Didani, H. Reliability Based Optimal Allocation of Distributed Generations in Transmission Systems under Demand Response Program. *Electr. Power Syst. Res.* 2019, 176, 105952. [CrossRef]
- Pandey, A.K.; Kirmani, S. Optimal Location and Sizing of Hybrid System by Analytical Crow Search Optimization Algorithm. Int. Trans. Electr. Energy Syst. 2020, 30, e12327. [CrossRef]
- 35. Qiu, J.; Xu, Z.; Zheng, Y.; Wang, D.; Dong, Z.Y. Distributed Generation and Energy Storage System Planning for a Distribution System Operator. *IET Renew. Power Gener.* **2018**, *12*, 1345–1353. [CrossRef]
- Khalid, M.; Akram, U.; Shafiq, S. Optimal Planning of Multiple Distributed Generating Units and Storage in Active Distribution Networks. *IEEE Access* 2018, 6, 55234–55244. [CrossRef]
- Bucciarelli, M.; Paoletti, S.; Vicino, A. Optimal Sizing of Energy Storage Systems under Uncertain Demand and Generation. *Appl. Energy* 2018, 225, 611–621. [CrossRef]
- Lakum, A.; Mahajan, V. Optimal Placement and Sizing of Multiple Active Power Filters in Radial Distribution System Using Grey Wolf Optimizer in Presence of Nonlinear Distributed Generation. *Electr. Power Syst. Res.* 2019, 173, 281–290. [CrossRef]
- Veeramsetty, V.; Venkaiah, C.; Kumar, D.M.V. Hybrid Genetic Dragonfly Algorithm Based Optimal Power Flow for Computing LMP at DG Buses for Reliability Improvement. *Energy Syst.* 2018, 9, 709–757. [CrossRef]
- 40. Grisales-Noreña, L.F.; Montoya, O.D.; Gil-González, W. Integration of Energy Storage Systems in AC Distribution Networks: Optimal Location, Selecting, and Operation Approach Based on Genetic Algorithms. J. Energy Storage 2019, 25, 100891. [CrossRef]
- 41. Mavalizadeh, H.; Ahmadi, A.; Heidari, A. Probabilistic Multi-objective Generation and Transmission Expansion Planning Problem Using Normal Boundary Intersection. *IET Gener. Transm. Distrib.* **2015**, *9*, 560–570. [CrossRef]
- 42. Wu, X.; Wu, J.; Shi, C. Reliability Assessment of Distribution Network Including Distributed Generations Based on Latin Hypercube Sampling. In Proceedings of the 2017 China International Electrical and Energy Conference (CIEEC), Beijing, China, 25–27 October 2017.
- Palmintier, B.S.; Webster, M.D. Impact of Operational Flexibility on Electricity Generation Planning with Renewable and Carbon Targets. *IEEE Trans. Sustain. Energy* 2016, 7, 672–684. [CrossRef]
- 44. Flores-Quiroz, A.; Palma-Behnke, R.; Zakeri, G.; Moreno, R. A Column Generation Approach for Solving Generation Expansion Planning Problems with High Renewable Energy Penetration. *Electr. Power Syst. Res.* **2016**, *136*, 232–241. [CrossRef]
- 45. Pereira, S.; Ferreira, P.; Vaz, A.I.F. Generation Expansion Planning with High Share of Renewables of Variable Output. *Appl. Energy* **2017**, *190*, 1275–1288. [CrossRef]
- 46. Teimourzadeh, S.; Aminifar, F. MILP Formulation for Transmission Expansion Planning with Short-Circuit Level Constraints. *IEEE Trans. Power Syst.* 2016, *31*, 3109–3118. [CrossRef]
- 47. Li, J.; Shen, Z.; Chen, X.; Yang, S.; Zhou, W.; Wang, M.; Wang, L.; Kou, Q.; Liu, Y.; Li, Q.; et al. Grain-Orientation-Engineered Multilayer Ceramic Capacitors for Energy Storage Applications. *Nat. Mater.* **2020**, *19*, 999–1005. [CrossRef] [PubMed]
- 48. Huang, X.; Chen, X.; Li, A.; Atinafu, D.; Gao, H.; Dong, W.; Wang, G. Shape-Stabilized Phase Change Materials Based on Porous Supports for Thermal Energy Storage Applications. *Chem. Eng. J.* **2019**, *356*, 641–661. [CrossRef]
- Rajagopalan, A.; Kasinathan, P.; Nagarajan, K.; Ramachandaramurthy, V.K.; Sengoden, V.; Alavandar, S. Chaotic Self-adaptive Interior Search Algorithm to Solve Combined Economic Emission Dispatch Problems with Security Constraints. *Int. Trans. Electr. Energy Syst.* 2019, 29, e12026. [CrossRef]
- 50. Yao, F.-Z.; Yuan, Q.; Wang, Q.; Wang, H. Multiscale Structural Engineering of Dielectric Ceramics for Energy Storage Applications: From Bulk to Thin Films. *Nanoscale* **2020**, *12*, 17165–17184. [CrossRef]
- 51. Ji, H.; Wang, C.; Li, P.; Song, G.; Yu, H.; Wu, J. Quantified Analysis Method for Operational Flexibility of Active Distribution Networks with High Penetration of Distributed Generators. *Appl. Energy* **2019**, *239*, 706–714. [CrossRef]
- 52. Bozorgavari, S.A.; Aghaei, J.; Pirouzi, S.; Nikoobakht, A.; Farahmand, H.; Korpås, M. Robust Planning of Distributed Battery Energy Storage Systems in Flexible Smart Distribution Networks: A Comprehensive Study. *Renew. Sustain. Energy Rev.* 2020, 123, 109739. [CrossRef]
- 53. Xie, Y.; Liu, L.; Wu, Q.; Zhou, Q. Robust Model Predictive Control Based Voltage Regulation Method for a Distribution System with Renewable Energy Sources and Energy Storage Systems. *Int. J. Electr. Power Energy Syst.* **2020**, *118*, 105749. [CrossRef]
- 54. Mehrjerdi, H.; Hemmati, R.; Farrokhi, E. Nonlinear Stochastic Modeling for Optimal Dispatch of Distributed Energy Resources in Active Distribution Grids Including Reactive Power. *Simul. Model. Pract. Theory* **2019**, *94*, 1–13. [CrossRef]
- 55. Lakshmi, S.; Ganguly, S. Multi-Objective Planning for the Allocation of PV-BESS Integrated Open UPQC for Peak Load Shaving of Radial Distribution Networks. *J. Energy Storage* **2019**, *22*, 208–218. [CrossRef]

- Arandian, B.; Ardehali, M.M. Effects of Environmental Emissions on Optimal Combination and Allocation of Renewable and Non-Renewable CHP Technologies in Heat and Electricity Distribution Networks Based on Improved Particle Swarm Optimization Algorithm. *Energy* 2017, 140, 466–480. [CrossRef]
- 57. Ahmadigorji, M.; Amjady, N. A Multiyear DG-Incorporated Framework for Expansion Planning of Distribution Networks Using Binary Chaotic Shark Smell Optimization Algorithm. *Energy* **2016**, *102*, 199–215. [CrossRef]
- 58. Prabha, D.R.; Jayabarathi, T. Optimal Placement and Sizing of Multiple Distributed Generating Units in Distribution Networks by Invasive Weed Optimization Algorithm. *Ain Shams Eng. J.* **2016**, *7*, 683–694. [CrossRef]
- Guedes, K.S.; de Andrade, C.F.; Rocha, P.A.C.; Mangueira, R.d.S.; de Moura, E.P. Performance Analysis of Metaheuristic Optimization Algorithms in Estimating the Parameters of Several Wind Speed Distributions. *Appl. Energy* 2020, 268, 114952. [CrossRef]
- Injeti, S.K.; Thunuguntla, V.K.; Shareef, M. Optimal Allocation of Capacitor Banks in Radial Distribution Systems for Minimization of Real Power Loss and Maximization of Network Savings Using Bio-Inspired Optimization Algorithms. *Int. J. Electr. Power Energy Syst.* 2015, 69, 441–455. [CrossRef]
- 61. Bala, R.; Ghosh, S. Optimal Position and Rating of DG in Distribution Networks by ABC–CS from Load Flow Solutions Illustrated by Fuzzy-PSO. *Neural Comput. Appl.* **2019**, *31*, 489–507. [CrossRef]
- 62. Kansal, S.; Kumar, V.; Tyagi, B. Hybrid Approach for Optimal Placement of Multiple DGs of Multiple Types in Distribution Networks. *Int. J. Electr. Power Energy Syst.* 2016, 75, 226–235. [CrossRef]
- 63. Senthil, J.K.; Raja, S.R.; Srinivasan, D.; Venkatesh, P. Hybrid renewable energy-based distribution system for seasonal load variations. *Int. J. Energy Res.* 2018, 42, 1066–1087. [CrossRef]
- 64. Imran, A.M.; Kowsalya, M.; Kothari, D.P. A Novel Integration Technique for Optimal Network Reconfiguration and Distributed Generation Placement in Power Distribution Networks. *Int. J. Electr. Power Energy Syst.* 2014, 63, 461–472. [CrossRef]
- 65. Sedghi, M.; Ahmadian, A.; Aliakbar-Golkar, M. Assessment of Optimization Algorithms Capability in Distribution Network Planning: Review, Comparison and Modification Techniques. *Renew. Sustain. Energy Rev.* **2016**, *66*, 415–434. [CrossRef]
- 66. Roy, K.; Mandal, K.K.; Mandal, A.C. Application of ANFASO for Optimal Power Flow Management of MG-connected System with Energy Storage. *Int. J. Energy Res.* 2020, 44, 5272–5286. [CrossRef]
- Xie, S.; Hu, Z.; Zhou, D.; Li, Y.; Kong, S.; Lin, W.; Zheng, Y. Multi-Objective Active Distribution Networks Expansion Planning by Scenario-Based Stochastic Programming Considering Uncertain and Random Weight of Network. *Appl. Energy* 2018, 219, 207–225. [CrossRef]
- 68. Jahangir, H.; Ahmadian, A.; Golkar, M.A. Multi-Objective Sizing of Grid-Connected Micro-Grid Using Pareto Front Solutions. In Proceedings of the 2015 IEEE Innovative Smart Grid Technologies—Asia (ISGT ASIA), Bangkok, Thailand, 3–6 November 2015.
- 69. Kaveh, M.R.; Hooshmand, R.-A.; Madani, S.M. Simultaneous Optimization of Re-Phasing, Reconfiguration and DG Placement in Distribution Networks Using BF-SD Algorithm. *Appl. Soft Comput.* **2018**, *62*, 1044–1055. [CrossRef]
- 70. Sevilla, F.R.S.; Parra, D.; Wyrsch, N.; Patel, M.K.; Kienzle, F.; Korba, P. Techno-Economic Analysis of Battery Storage and Curtailment in a Distribution Grid with High PV Penetration. *J. Energy Storage* **2018**, *17*, 73–83. [CrossRef]
- Pires, V.F.; Lopes, R.; Costa, D. Integration of Storage Systems in Distribution Networks through Multiobjective Optimization. *Electr. Eng.* 2018, 100, 1939–1948. [CrossRef]
- Sok, V.; Tayjasanant, T. Determination of Optimal Siting and Sizing of Energy Storage System in PV-Connected Distribution Systems Considering Minimum Energy Losses. In Proceedings of the 2017 14th International Conference on Electrical Engineering/Electronics, Computer, Telecommunications and Information Technology (ECTI-CON), Phuket, Thailand, 27–30 June 2017.
- 73. Amooi, R.; Moghaddas-Tafreshi, S.M. Operation of an Active Distribution Network with PV and Storage Battery and Vehicle Charge Station and Modeling of Uncertainty with Copula Model. In Proceedings of the 2019 10th International Power Electronics, Drive Systems and Technologies Conference (PEDSTC), Shiraz, Iran, 12–14 February 2019.
- Kong, X.; Liu, C.; Shen, Y.; Hu, W.; Ma, T. Power Supply Reliability Evaluation Based on Big Data Analysis for Distribution Networks Considering Uncertain Factors. Sustain. Cities Soc. 2020, 63, 102483. [CrossRef]